BASIC FLOWER ARRANGEMENT

Lincoln County Master Gardener Association Kharizma McAnulty

OVERVIEW

- Introduction
- History
- Principles
- Fun and Formal Options
- Cutting Gardens
- Questions
- Activity

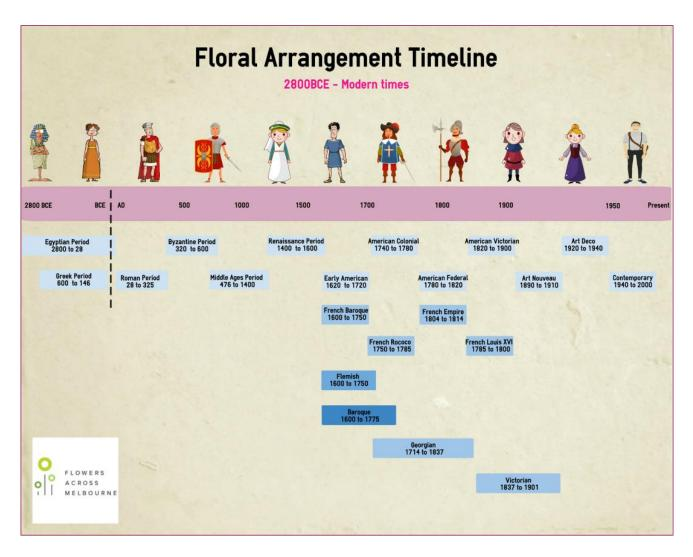
DEFINITION OF FLOWER ARRANGEMENT

Ikebana (make flowers alive)is the Japanese art of floral design/flower arrangement

Flower arrangement or Floral Design is the art of using plant materials and flowers to create a pleasing composition.

Gathering flowers and putting them in a container to create a pleasant view.

HISTORY



BASIC PRINCIPLES





TOOLS

For Harvesting Flowers

- Scissors, pruners, scythe
- Water bucket

For the Arrangement

- Container
- Plant Materials
- Floral Frog or rocks, beads, etc
- Floral tape, floral wire
- Ribbons or embellishments



CONTAINERS

Let your imagination run WILD!!

Consider where, what, why and how.



FLORAL FROGS

Antique or modern frogs can be used. As well as river rock, water beads, glass gems or fruit!

A floral frog can be made with floral tape.



PLANT MATERIAL

Be creative!
If you like it, use it!

RULES-STYLE

Formal

- Traditional Containers
- Traditional Flowers and materials

Fun

- BE CREATIVE!
- Interesting containers
- Alternative plant materials
- Embellishments

RULES-DESIGN

Decide

- One sided or full
- Compact or wild
- One flower or many
- One species or multiple
- Color scheme
- Texture

STYLE






One Sided/ One Color

Full/Multiple colors/Fine Texture

STYLE





One stem

Many stems

DESIGN





Similar texture

Contrasting texture

RULES-BUILD

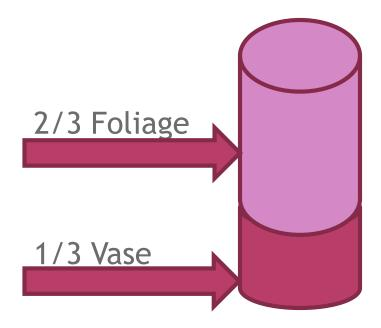
Start with a clean container with fresh water.

Strip all plant material of any leaves below the intended water line, leaving only stems

As you place each piece in water cut the stem at a 45 degree angle. You can choose your height at this stage, fresh cuts are necessary on every stem even if staying relatively the same length

FLORAL ARRANGEMENT FUNDAMENTALS

- Easy to remember : FFF
 - Foliage
 - Flowers
 - Fluff



RULES-BUILD

- First
 - Foliage
 - Greens
 - Fillers
- Second
 - Flowers
 - Secondary
 - Featured
- Last Embellish
 - Fluff
 - Ribbons
 - Decorations
 - Embellishments

A WORD ABOUT BULBS

Alliums

- Smells like onion! Change H₂0 daily
- Very long lasting

Daffodils

- 2 bucket rinse to stop milky sap
- Narcissists are loners by prefrence

Lillies

To force open add 7up, then change to plain H₂0

Tulips

- Leave two leaves attached to bulb
- Cut shorter as they will continue to grow in vase
- Parrot variety is longest lasting

*Do not keep bulbs near fruit as they will not last as long



MY TOP 5 FAVORITES

- All bulb flowers
- Lavender
- Flowering Quince
- Shasta Daisy
- Black-Eyed Susan

- Ferns
- Bear's Breeches
- Red Twig
- Witch hazel
- Smoke bush

Flowers

Foliage